



A personal membership group of the **American Hospital Association** 

## Stanford Health Care UDI Capture Work Group Case Study

# LEARNING UDI COMMUNITY

WWW.AHRMM.ORG / LUC

#### **WORK GROUP TITLE:**

UDI Capture Work Group

#### **CASE STUDY PARTICIPANTS**

Jim Booker, Manager of Master Data Management, Supply Chain, Stanford Health Care

#### **CASE STUDY ORGANIZATION**

Based in Stanford, Calif., Stanford Health Care is part of Stanford Medicine, a leading academic health system that includes the Stanford University School of Medicine, Stanford Health Care, and Stanford Children's Health, with Lucile Packard Children's Hospital. Stanford Medicine is renowned for breakthroughs in treating cancer, heart disease, brain disorders, and surgical and medical conditions. Stanford Health Care has 613 licensed beds, 49 operating rooms and over 15,000 staff members and volunteers.

#### **OPENING STATEMENT**

Health Care, clinicians use various query tools to manually identify and document items used in a procedure within the organization's EPIC electronic health record (EHR) system. Because most items do not feature barcodes, clinicians must manually search for them in the EHR system using product descriptions. As a result, there is the distinct possibility that a clinician will document the wrong item in the patient record or miss an item completely, which presents patient safety and financial risks to the organization.

The supply chain team at Stanford Health Care has piloted a project whereby clinicians scan barcodes on product packaging to electronically capture product data standardized on the device identifier (DI<sup>1</sup>) portion of the UDI in the organization's EHR system. They have worked with their counterparts in the Stanford information technology (IT) department to integrate the organization's Infor Lawson enterprise resource planning (ERP) system with the EHR system so that product DIs are fed nightly into the EHR. This ensures the supply chain, clinical and financial departments are all using the same standardized product information for the DI -enumerated items.

#### DATE INITIATIVE WAS IMPLEMENTED

July 2016-November 2016

<sup>1</sup> Each issuing agency has an alternative name (aka) for the DI of UDI. The aka name used by each issuing agency is listed below: GS1 - Global Trade Identification Number (GTIN) HIBCC - Universal Product Number (UPN) ICCBBA – Processor Product Identification Code (PPIC)

#### **CHALLENGES TO IMPLEMENTING A UDI CAPTURE SOLUTION**

#### **DI Access**

According to Jim Booker, Manager of Master Data Management, Supply Chain, for Stanford Health Care, the greatest challenge to implementing a unique device identification (UDI) capture solution is gaining access to medical device suppliers' DIs.

To populate and enhance their item master, Booker and his team have attempted to use the U.S. Food and Drug Administration's (FDA) AccessGUDID website to find supplier DI information in the FDA's Global Unique Device Identification Database (GUDID) but have discovered the information they need cannot always be found.

"My biggest challenge is taking the 60k products in my item master, finding DI information for each product's unit of measure and getting the data into our item master so that when a clinician scans a barcode on a package, the information is correctly interpreted by the EHR system," said Booker.

Booker and his team have tried finding DIs on individual supplier websites, and contacting suppliers directly to request DIs for the products they use. He said while some suppliers have on their websites specific instructions to providers on how they can request/access their DIs, most do not have this type of resource.

"I've found several challenges and barriers to getting consistent data in a format where we can load it into systems without having to go to the package or perform one-off type research," said Booker. "Suppliers need to make their DI data more available and easier to access in GUDID or data based upon GUDID (e.g. GS1<sup>2</sup> GDSN, supplier websites) as a source of truth to various populations."

#### **System Considerations**

Another challenge that Booker and his team have faced is storing DIs within their ERP system. He explains how their system has separate subscreens and corresponding databases in which to store each of the issuing agency's DI portion of UDI, including two databases/subscreens for HIBCC Labeler Identification Codes (LICs), one for the GS1 GTINs, two for Universal Product Codes (UPCs) (UPN 1 and UPN 2), one for National Drug Codes (NDCs), and yet another for stock-keeping units (SKUs). Booker says it is unclear where they need to store HIBCC LICs, and plans to have a conversation with the ERP vendor to discuss this issue.

#### **STAKEHOLDERS INVOLVED**

- Supply Chain
- IT
- Clinicians

<sup>&</sup>lt;sup>2</sup> An FDA-accredited issuing agency (IA) is an organization that operates a system for assignment of UDIs according to the UDI Rule. FDA has accredited three issuing agencies – GS1, HIBCC and ICCBBA.

#### **SOLUTION**

The supply chain team at Stanford Health started with a select group of implant-related products already enumerated by the supplier with DIs and for which the packaging features barcodes containing the DI information. System configurations required collaboration between supply chain, and individuals within Stanford's IT group who support the ERP and EHR systems.

Stanford already had in place a nightly product data feed coming from its ERP system into its EHR, and the EHR system had a pre-configured field for DIs. The IT team created a separate database table to store the DI in its ERP system and an interface to pull the DIs from this table into the EHR system as part of the nightly product data feed.

Stanford's EHR system features a barcode scanning module so the IT team leveraged this for the DI barcode scanning. They trained clinicians on how to scan the barcodes on product packaging at the point of use to capture DI information into the EHR. If a clinician is closing out a case in the EHR and he/she scans a product barcode and doesn't find the DI data, he/she can manually look up the product number and get the required information to drop the charge and then manually enter the data into the EHR system.

The results of a pilot where clinicians used barcodes to electronically capture surgical mesh product data standardized on DIs showed automation of this kind reduces the clinician's time to capture and record the mesh in the EHR from one-to-two minutes, down to just one-to-two seconds. Booker and his team are in the process of documenting other benefits as well, such as improved accuracy in the product capture and billing process. They are also expanding this work to more item-intense implant procedures where they will document the time savings achieved from electronically capturing product information via barcode versus manually finding/recording it.

#### **TECHNOLOGY USED OR IMPLEMENTED AS A RESULT OF THIS INITIATIVE**

- Infor Lawson ERP system
- EPIC EHR system with barcode scanning module
- Data feed configured to pull DIs into EHR as part of nightly data feed from ERP system

#### **SUCCESS FACTORS**

- Access to clean, normalized data in a clear, readable format
- Access to data elements required by different stakeholders those in supply chain need different data attributes than those in clinical areas
- Ability to access supplier DIs through GUDID
- A clear understanding of who within a supplier organization a provider needs to contact for questions regarding the company's DIs and the data in the GUDID
- A "UDI starter kit" for healthcare providers that includes instructions on how to access supplier DIs
- A correlation between supplier divisions and products, where a division's GLN aligns with its product GTINs so providers know which divisions produce which products

#### **LESSONS LEARNED**

- Supplier DIs are not readily available or easily accessible
- It is not always possible to find the product data required by supply chain within the AccessGUDID
- Within AccessGUDID, it is a challenge to find DIs for a specific unit of measure (UOM). While clinical staff members need DIs for a product "each," supply chain needs DIs for all UOM, for example, "case", "box" and "each"
- In some cases, when suppliers publish data to a GDSN-certified data pool, providers must pay a fee to access it

#### **NEXT STEPS**

Booker notes how clinicians have been very receptive to this pilot. He and the team are planning to expand it into the main operating room (OR) area with other DI-enumerated barcoded products as this data becomes available. The ability to exchange this data to support coordination of care would help Stanford Health Care meet meaningful use certification (MU3) requirements.

Furthermore, linking the DI to patient records and including data from GUDID in the EHR would benefit charge capture. Booker and his team are working to demonstrate a return on their investment (ROI) related to this.

"Our decision support team in finance wants to know the actual total cost of a procedure, all the way down to the sponges and sutures being used," said Booker. "Giving clinicians the ability to scan these products instead of having to translate and enter finite 14-digit numbers for them would go a long way in supporting this."

Once Stanford has the majority of its medical-surgical products enumerated with DIs, Booker says they would like to expand the use of standardized product data into other functional areas of the organization. He notes how capturing product DIs via barcode scanning in receiving could help Stanford with inventory management, as would using DIs to put unused items back into inventory following a procedure. Manufacturer's entry of the catalog number within the GUDID would provide significant benefits to providers, creating a crosswalk from the catalog number to the DI.

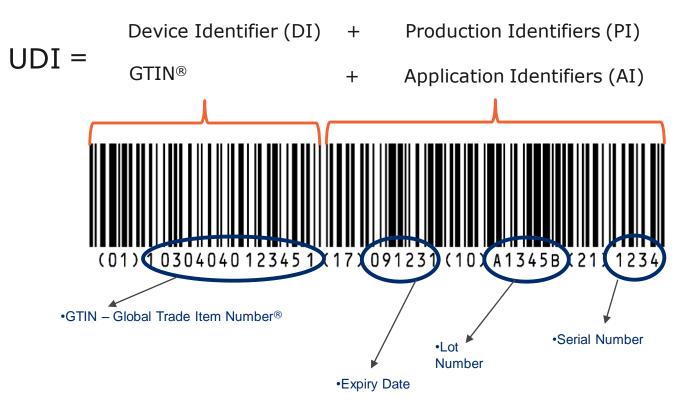
Additionally, Booker says the use of DIs in electronic data capture (EDI) transactions with distributors and manufacturers would drive greater accuracy and efficiency in the procure-to-pay process and help ensure products are available to clinicians when needed.

"Instead of having all of these different versions of catalog numbers where we send out a PO asking for a case and a manufacturer sends us a box – all of those errors that normally occur with EDI transactions – we can communicate and get exactly what we need," said Booker. "Once we have all of this data collected we can work on making this a more efficient process."

#### **APPENDIX 1: GS1 UDI Label Example**

### **UDI** Components





\*Another Production Identifier is Manufacture Date



#### **APPENDIX 2: HIBCC UDI Label Example**



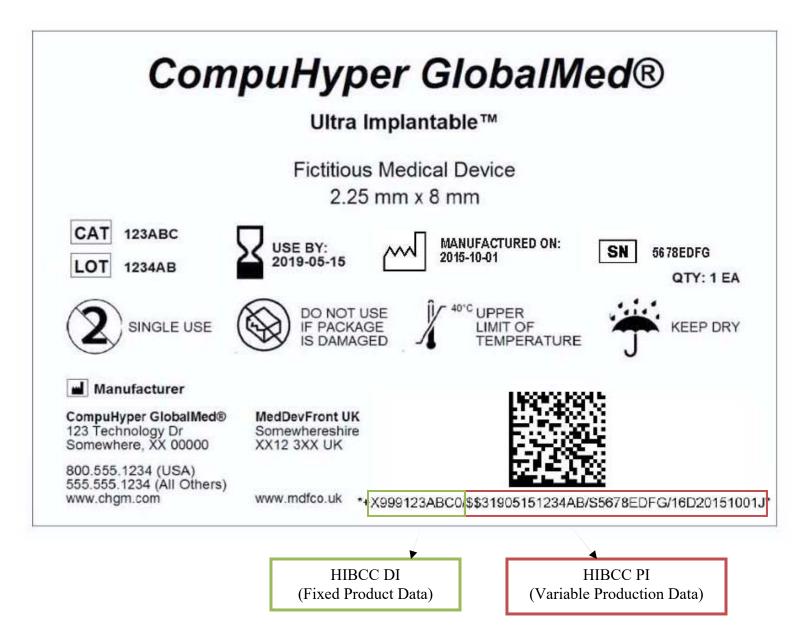
Health Industry Business Communications Council

2525 E. Arizona Biltmore Cir. Suite 127 Phoenix, AZ 85016 602-381-1091 FAX 602-381-1093 www.hibcc.org



HIBCC UDI Label Example

#### DataMatrix

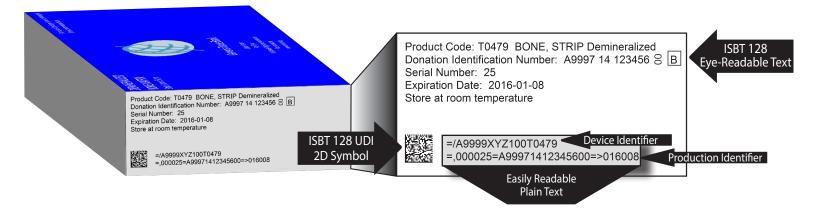


#### **APPENDIX 3: ICCBBA UDI Label Example**


### USING ISBT 128 UNIQUE DEVICE IDENTIFIER ON MEDICAL DEVICES THAT CONTAIN HUMAN TISSUE



Medical devices containing Human Cells, Tissues, or Cellular and Tissue-Based Products (HCT/P) labeled using ISBT 128 will provide UDI information, including the Donation Identification Number, in a standardized electronically-readable format and in eye-readable text. These illustrations show examples of how the information may be presented. The two-dimensional symbol contains the critical tracking information. Receiving systems should be programmed to scan and interpret this symbol to provide optimal efficiency and accuracy.



Item	Recommended Abbreviation(s)	What it Identifies
Donation Identification Number	DIN	This identifier links the product to its donor (the Distinct Identification Code as required by 21 CFR 1271.290(c)).
Product Code	Prod Code or PC	This code identifies the type of product (e.g., bone powder or a pre-sutured tendon).
Pack Number or Serial Number	Pack or SN	This code uniquely identifies a specific product for a given DIN and Product Code.
Expiration Date	Exp or Exp Date	The date on which the product should no longer be used.
Manufacturing or Production Date	Mnf Date or Prod Date	The date on which the product was made.
Lot Number	Lot No. or LN	This identifier links to a production record of the process or the tissue.
Device Identifier	DI	The FDA UDI Device Identifier (identifies the specific version or model of a device and the labeler of the device).
Production Identifier	PI	The FDA UDI Production Identifier (information that more precisely identifies the device).



GS1 and ICCBBA Joint Guidance recommends use of ISBT 128 on medical devices containing HCT/P.